Biotinylated Human HLA-A*02:01&B2M&MAGE-A10 (GLYDGMEHL) Complex Protein (Monomer, MALS verified)

Synonym

HLA-A*0201 & B2M & MAGE-A10 (GLYDGMEHL)

Source

Biotinylated Human HLA-A*02:01&B2M&MAGE-A10 (GLYDGMEHL) Complex Protein(HLM-H82Ec) is expressed from human 293 cells (HEK293). It contains AA Gly 25 - Ile 308 (HLA-A*02:01) & Ile 21 - Met 119 (B2M) & GLYDGMEHL peptide (Accession # <u>AAA59606.1</u> (HLA-A*02:01) & <u>P61769</u> (B2M) & GLYDGMEHL).

Predicted N-terminus: Gly 25 & Ile 21

Molecular Characterization

Biotinylated Human HLA-A*02:01&B2M&MAGE-A10 (GLYDGMEHL) Complex Protein is produced by co-expression of HLA and B2M loaded with MAGE-A10 peptide.

This protein carries a polyhistidine tag at the C-terminus, followed by an Avi tag (AvitagTM).

The protein has a calculated MW of 36.3 kDa and 11.7 kDa. The protein migrates as 40-43 kDa and 11 kDa when calibrated against <u>Star Ribbon Pre-</u><u>stained Protein Marker</u> under reducing (R) condition (SDS-PAGE) due to glycosylation.

Labeling

Biotinylation of this product is performed using Avitag[™] technology. Briefly, the single lysine residue in the Avitag is enzymatically labeled with biotin.

Protein Ratio

Passed as determined by the HABA assay / binding ELISA.

Endotoxin

Less than 1.0 EU per μg by the LAL method.

Purity

>90% as determined by SDS-PAGE.

>90% as determined by SEC-MALS.

Formulation

Lyophilized from 0.22 μm filtered solution in PBS, pH7.4 with trehalose as protectant.

Contact us for customized product form or formulation.

Reconstitution

Please see Certificate of Analysis for specific instructions.

For best performance, we strongly recommend you to follow the reconstitution protocol provided in the CoA.

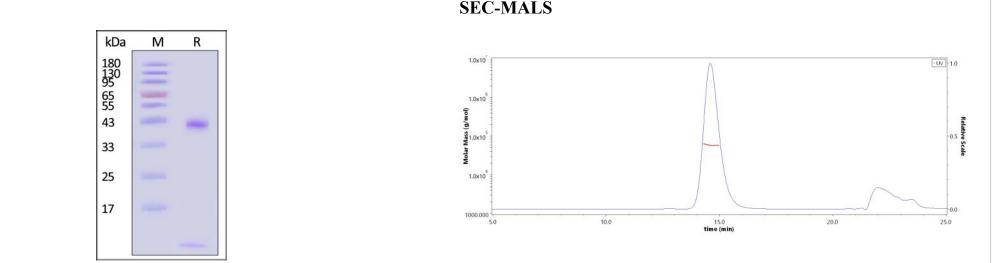
Storage

For long term storage, the product should be stored at lyophilized state at -20°C or lower.

Please avoid repeated freeze-thaw cycles.

This product is stable after storage at:

- -20°C to -70°C for 12 months in lyophilized state;
- -70°C for 3 months under sterile conditions after reconstitution.



SDS-PAGE

Biotinylated Human HLA-A*02:01&B2M&MAGE-A10 (GLYDGMEHL) Complex Protein on SDS-PAGE under reducing (R) condition. The gel was stained with Coomassie Blue. The purity of the protein is greater than 90% (With <u>Star Ribbon Pre-stained Protein Marker</u>). The purity of Biotinylated Human HLA-A*02:01&B2M&MAGE-A10 (GLYDGMEHL) Complex Protein (Cat. No. HLM-H82Ec) is more than 90% and the molecular weight of this protein is around 45-65 kDa verified by SEC-MALS.

>>> www.acrobiosystems.com



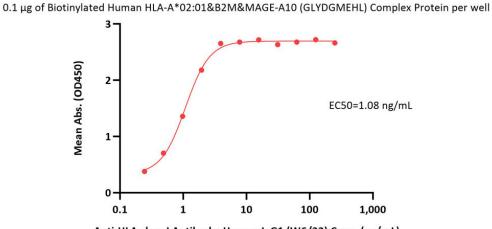
Biotinylated Human HLA-A*02:01&B2M&MAGE-A10 (GLYDGMEHL) Complex Protein (Monomer, MALS verified)

Cotalas # ULM LIODES

Report



Bioactivity-ELISA



Biotinylated Human HLA-A*02:01&B2M&MAGE-A10 (GLYDGMEHL) Complex Protein ELISA

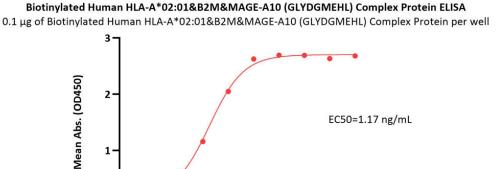
Anti-HLA class I Antibody, Human IgG1 (W6/32) Conc. (ng/mL)

Immobilized Biotinylated Human HLA-A*02:01&B2M&MAGE-A10 (GLYDGMEHL) Complex Protein (Cat. No. HLM-H82Ec) at 1 µg/mL (100 µL/well) on streptavidin (Cat. No. STN-N5116) precoated (0.5 µg/well) plate can bind Anti-HLA class I Antibody, Human IgG1 (W6/32) with a linear range of 0.2-2 ng/mL (QC tested).

1

0

0.1



10

100

Immobilized Biotinylated Human HLA-A*02:01&B2M&MAGE-A10 (GLYDGMEHL) Complex Protein (Cat. No. HLM-H82Ec) at 1 µg/mL (100 µL/well) on streptavidin (Cat. No. STN-N5116) precoated (0.5 µg/well) plate can bind Anti-B2M Antibody, Human IgG1 with a linear range of 0.1-2 ng/mL (Routinely tested).

Anti-B2M Antibody, Human IgG1 Conc. (ng/mL)

1

Background

Melanoma-associated antigen A10 (MAGE-A10) is a cancer/testis protein associated with many cancers. MAGE-A10 is overexpressed in cancer cells. The repression of MAGE-A10 expression increased cell-cell and cell matrix adhesion. The Human HLA-A*0201 MAGE-A10 (GLYDGMEHL) complex protein is a complex of HLA-A*0201 of the MHC Class I, B2M and GLYDGMEHL peptide of the MAGE-A10.

Clinical and Translational Updates

Please contact us via TechSupport@acrobiosystems.com if you have any question on this product.



